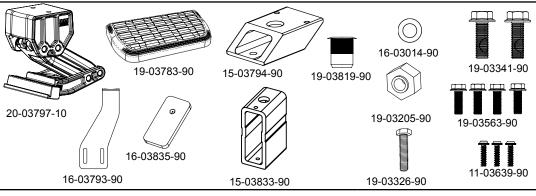
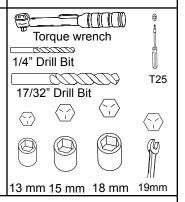


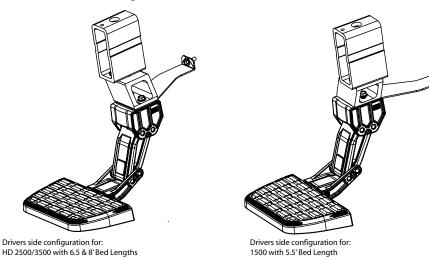
Chevy Silverado / GMC Sierra 1500 / 2500HD / 3500HD 2007-2011 (all Beds)

PART NUMBER: 75400-01A



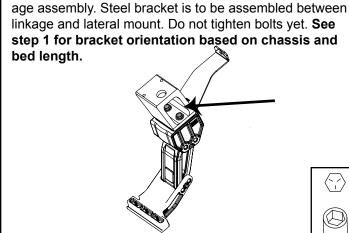


Brackets must be configured as shown. Note: Driver Side shown, Mirror for Passenger side.



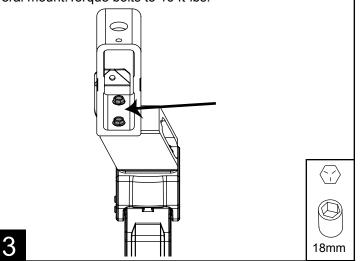
HD 2500/3500 with 6.5 & 8' Bed Lengths 1500 with 8' & 6.5' Bed Lengths Using a 15mm Socket assemble Lateral mount onto Link-

Using a 13mm Socket assemble Frame mount onto Lateral mount. Torque bolts to 16 ft-lbs.



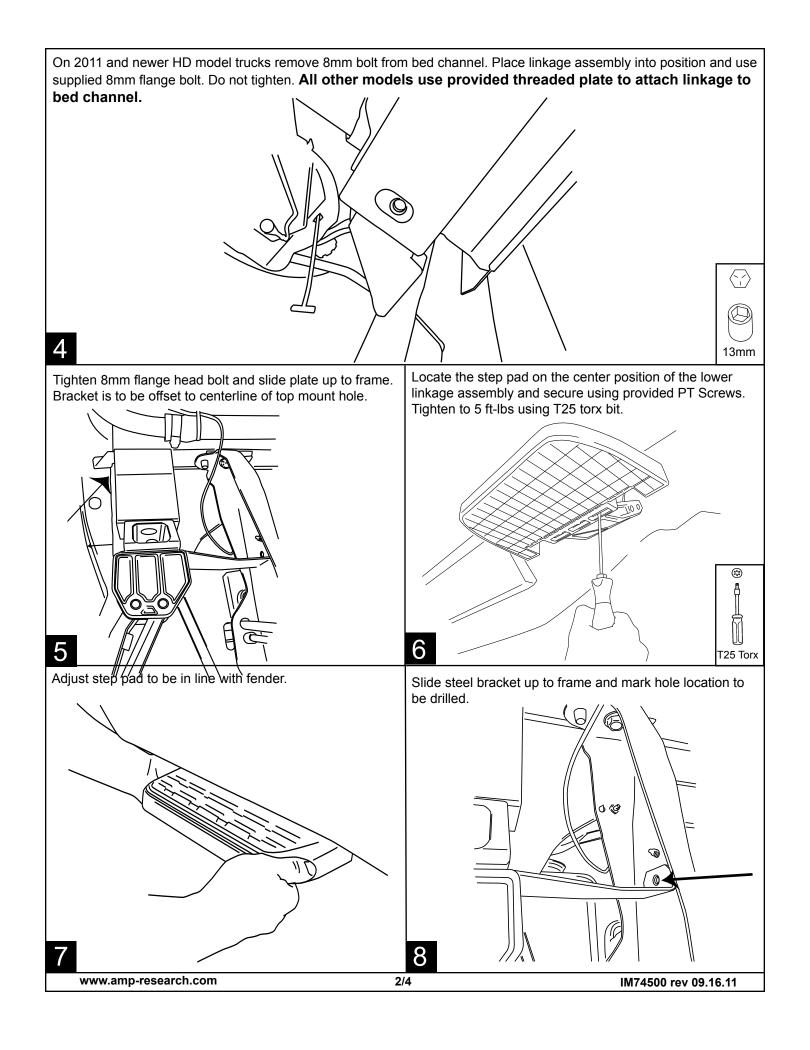
15mm

NOTE: DRIVER SIDE SHOWN. MIRROR FOR PASSENGER SIDE.



AMP RESEARCH TECH SUPPORT 1-888-983-2204 (Press 2) Monday - Friday, 6:00 AM - 5:00 PM PST

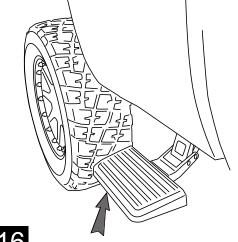
BedStep2™ is invented, designed, engineeried and manufactured exclusively by AMP Research and may be covered by one of the following patents: 6,641,158; 6,830,257; 6,938,909; 7,055,839; 7,380,807; 7,398,985; 7,584,975. Made in USA © 2011 AMP Research Three-year limited warranty. Professional installation is recommended.



Pre drill hole using a 1/4" Drill bit. Next drill hole to 17/32". Remove Linkage assembly and center punch hole. WARNING: Fuel tank on back side of frame rail. Do NOT drill through second wall of boxed frame rail. Assemble linkage into place and tighten with 13mm socket With Rivet Nut Tool held in place with 19mm wrench, (Torque to 16 ft-lbs). Next install bolt on bracket and tighten Hex Bolt until Rivet Nut deforms and secures tighten using a 13mm socket (Torque to 16 ft-lbs). itself to the sheet metal (20 ft-Lbs. or 4 turns). Remove Hex Bolt and Rivet Nut Tool. **WARNING:** Rivet Nuts not properly collapsed will not hold securely to sheet metal. $\langle \cdot \cdot \rangle$ 19mm 13mm Tighten bolts using a 15mm socket or wrench. Torque to Adjust step pad to be in line with fender. 20 ft-lbs. 15mm www.amp-research.com IM74500 rev 09.16.11

To deploy the step, press down using your foot on the outside edge of the step pad.

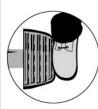
To retract, gently kick up on the underside of the step pad.



15



Congratulations on your purchase of the genuine AMP Research BedStep2™. Here's what you should know...



BEDSTEP2™ OPERATION

The AMP Research BedStep2™ is foot operated and deploys and retracts with a nudge of your foot. To deploy, press down using your foot, on the outside edge of the step pad. Maximum load capacityof the deployed step pad is 300 lbs. Always use appropriate hand holds when stepping up to or down from your truck's cargo bed.



To retract, gently kick up on the underside of the step pad.



MAINTENANCE TIPS - The stepping surface and linkage should be periodically washed with mild soap and water using a soft brush or sponge to dislodge any mud, dirt or accumulated road grime. **In severe driving conditions, pressure washing the linkage is strongly recommended.** Do not apply silicone spray, waxes or protectants like Armor All° to the stepping surfaces.

CAUTION! BEDSTEP2™ SHOULD ALWAYS BE STOWED IN THE RETRACTED POSITION WHEN DRIVING.

AMP RESEARCH LIMITED WARRANTY

AMP RESEARCH warrants this product to be free from defects in material and workmanship for THREE (3) YEARS FROM DATE OF PURCHASE, provided there has been normal use and proper maintenance. This warranty applies to the original purchaser only. All remedies under this warranty are limited to the repair replacement of the product itself, or the repair or replacement of any component part thereof, found by the factory to be defective within the time period specified. The decision to repair or replace is wholly within the discretion of the manufacturer.

This warranty specifically excludes labor. If you have a warranty claim, first you must call our factory at the number below for instructions. You must retain proof of purchase and submit a copy with any items returned for warranty work. Upon completion of warranty work, if any, we will return the repaired or replaced item or items to you freight prepaid. Damage to our products caused by accidents, fire, vandalism, negligence, misinstallation, misuse, Acts of God, or by defective parts not manufactured by us, is not covered under this warranty.

ANY IMPLIED WARRANTIES OF MERCHANTABILITY AND/OR FITNESS FOR A PARTICULAR PURPOSE CREATED HEREBY ARE LIMITED IN DURATION TO THE SAME DURATION AND SCOPE AS THE EXPRESS WRITTEN WARRANTY. OUR COMPANY SHALL NOT BE LIABLE FOR ANY INCIDENTAL OR CONSEQUENTIAL DAMAGE.

Some states do not allow limitations on how long an implied warranty lasts, or the exclusion or limitation of incidental or consequential damages, so the above limitations or exclusions may not apply to you. This warranty gives you specific legal rights, and you may also have other rights that vary from state to state.

FOR WARRANTY ISSUES WITH THIS PRODUCT PLEASE CALL AMP RESEARCH CUSTOMER SERVICE 1-888-983-2204

WARNING

Be sure to read and precisely follow the provided instructions when installing this product. Failure to do so could place the vehicle occupants in a potentially dangerous situation. After installing or reinstalling, re-check to insure that the product is properly installed.